


Creative Fabrica


Embroidery Design Sewing Information

www.creativefabrica.com/embroidery/





Zoom: 1:1



Design Worksheet

Zoom: 1:1

Design:Valentino and Valentina Flamingo B

The Start (green S) and (red E) are both centered. This means the design will Start and End in the center of the design. You can print this out onto your favorite template material (set printer to print Actual Size) and use for placement, as it is the actual size of the embroidery design.

6.17 in Height: Width: 6.00 in Stitches: 4,336 Colors: Color changes: 2 Trims:


Hoop: Users choice

Total bobbin: 19.88ft

Co	lor	Seq	uer	ice:
----	-----	-----	-----	------

<u>#</u>	<u>Color</u>	<u>Code</u>	<u>Name</u>	<u>Chart</u>
1.		13	Viridian Green	Floriani
2.		370	Mint Julep	Floriani
3.		8	Bermuda Pink	Floriani

Zoom: 1:1



Design Worksheet

Zoom: 1:1

Design:Valentino and Valentina Flamingo A

The Start (green S) and (red E) are both centered. This means the design will Start and End in the center of the design. You can print this out onto your favorite template material (set printer to print Actual Size) and use for placement, as it is the actual size of the embroidery design.

7.20 in Height: Width: 7.00 in Stitches: 4,805 Colors: Color changes: 2 Trims:

Hoop: Users choice

Total bobbin: 23.13ft

Colc	or Seq	uence:
------	--------	--------

<u>#</u>	<u>Color</u>	<u>Code</u>	<u>Name</u>	<u>Chart</u>
1.		13	Viridian Green	Floriani
2.		370	Mint Julep	Floriani
3.		8	Bermuda Pink	Floriani